PVSC United Real B97

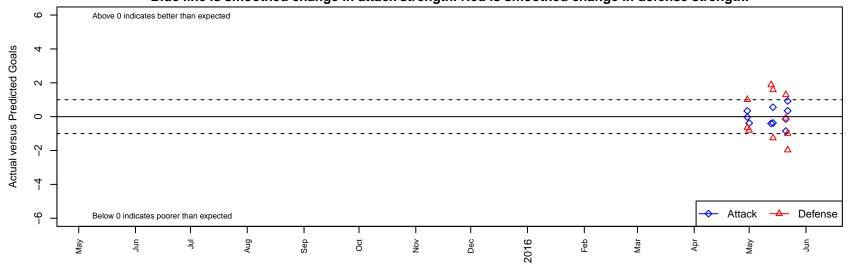
, ID B97 total strength=1297 attack=5.4 defense=5.82 alt names used:
PVSC UNITED UNITED REAL (ID)
PVSC UNITED REAL (ID)
PVSC UNITED UNITED REAL (ID)

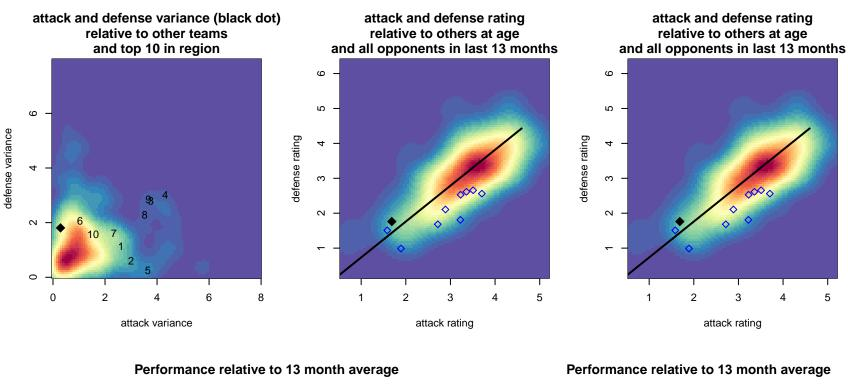
Venues played: 2015 Canyon Rim Classic U18 B U18 2015 PVSC Spring Classic BU18 2015 ID Directors Cup High School U18

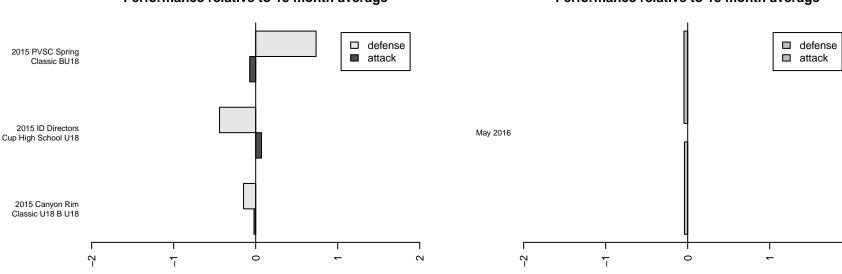
PVSC United Real B97

Dots are actual minus expected GF (blue circles) and GA (red triangles).

Blue line is smoothed change in attack strength. Red is smoothed change in defense strength.

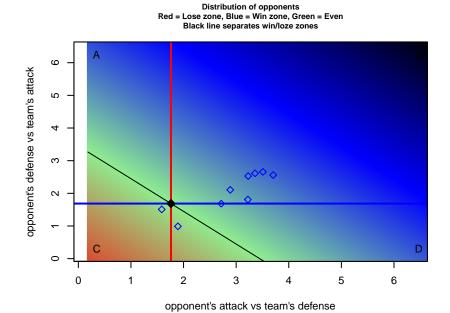






average number of goals per game relative to expected

average number of goals per game relative to expected



olot. A=Neither has attack advantage, B=Opponent has both attack and defense advantage, C=Opponent has both attack and defense disadvantage, D=Both have

date	home		away		venue	pred.home	pred.away
2016-05-22	PVSC United Real B97	1	Sawtooth United Blue B97	4	2015 ID Directors Cup High School U18	0.66	3.01
2016-05-22	PVSC United Real B97	3	Twin Falls Rapids B99	3	2015 ID Directors Cup High School U18	2.07	1.03
2016-05-21	PVSC United Real B97	1	Idaho Torrent B97	1	2015 ID Directors Cup High School U18	1.14	0.91
2016-05-21	Weiser B97	3	PVSC United Real B97	0	2015 ID Directors Cup High School U18	4.29	0.85
2016-05-14	PVSC United Real B97	0	Magic City SC White B97	7	2015 PVSC Spring Classic BU18	0.37	5.74
2016-05-14	Twin Falls Rapids B97	3	PVSC United Real B97	1	2015 PVSC Spring Classic BU18	4.59	0.44
2016-05-13	PVSC Crew B97	5	PVSC United Real B97	0	2015 PVSC Spring Classic BU18	6.88	0.40
2016-05-01	FC Nova SuperNova Black B97	6	PVSC United Real B97	0	2015 Canyon Rim Classic U18 B U18	5.19	0.38
2016-04-30	PVSC United Real B97	1	Sawtooth United Blue B97	2	2015 Canyon Rim Classic U18 B U18	0.66	3.01
2016-04-30	Twin Falls Rapids B98	3	PVSC United Real B97	1	2015 Canyon Rim Classic U18 B U18	2.36	1.02